Burglary

Wim Bernasco¹

Burglary is very common. Most people will be a victim of burglary at least once in their lifetime. Although commonly listed as a property offence, most victims agree that the illegal entry into their home causes more emotional turmoil and more enduring stress than the monetary loss and inconveniences they suffer. Burglary is one of the most extensively studied offences, and it is an illusion that a single scholar could ever read all that has been written about it. A comprehensive chapter on burglary appeared in the fourteenth volume of Crime and Justice (Shover 1991). I took that chapter as the starting point for the present article, focusing mostly on research that appeared since then. Several conclusions can be drawn.

- Burglary is defined as the actual or attempted illegal entry of a dwelling with the intent to steal. Definitions vary between jurisdictions (and surveys) with respect to details, for example whether the actual entry requires force or destruction and what precisely constitutes a dwelling.
- Our knowledge on burglary is derived from victimization surveys, from the police and other criminal law organizations, and from offenders. Victimization surveys are to be preferred when the aim is to assess incidence and prevalence.
- Burglary is a common crime that occurs, in the industrialized countires, with a decreasing annual rate of currently roughly 4 burglaries per 100 households. Burglary is most

¹ Wim Bernasco is senior researcher at the Netherlands Institute for the Study of Crime and Law Enforcement (NSCR).

common in Anglo-Saxon countries. Victims report 40 percent of attempted burglaries and 80 percent of completed burglaries to the police, depending on the size of the loss involved.

- Burglars tend to burgle in disadvantages urban neighborhoods with poor social control.
 They prefer dwellings that are unoccupied, easily accessible and that cannot be overseen from the street, and they prefer items that are CRAVED (Concealable, Removable, Available, Valuable, Enjoyable and Disposable), the ideal being cash money.
 Victimization risk is most strongly related to the amount of time a dwelling is left unoccupied. There is some evidence that the victims quite often know the offenders.
- The majority of the people who commit burglaries are young males who burgle to sustain an expensive lifestyle, often including drug use. Juvenile burglars are more likely to co-offend than adult burglars. Specializations in burglary is uncommon, as most burglars also commit other offenses, including violent ones.
- Burglaries are subject to time cycles that correspond to the times that dwellings are unoccupied. Although precisely for the reason of variation itself (absence of the occupants) the exact time of burglary is often unknown, the daily time cycle shows most variation. Burglaries do not seem to vary a lot over the days of the week, but there is some seasonality in burglary data. In the USA most burglaries are committed during the summer, in Europe during the winter.
- Many burglaries are repeat burglaries of the same address. Often the second burglary involves the same offender(s) as the first, and the second tends to take place within a few weeks or months after the first. The elevated victimization risk after burglary communicates to dwellings in the immediate environment of the burgled dwelling, which may indicate that a blocked repeat burglary elsewhere is displaced to nearby victims.

- Most conventional preventive measures against burglary are target hardening devices that strengthen the physical barriers against unlawful entry to the property, and measures that draw attention to illegal entries. There is some evidence that target hardening devices are effective in reducing burglary. Preventing repeat victimization of recent burglary victims has been particular successful.
- Large parts of Shover's essay fit a 2008 state-of-the-art, in particular the characteristics of offenders, victims and offending. Three notable changes are that burglary figures have dropped considerably worldwide, that worldwide more sources of information on burglary have become available, and that repeat burglary victimization has been introduced as a useful concept for prevention, especially in the United Kingdom. Future work could address the offender-victim nexus, as well as burglary detection by contemporary technologies such as CCTV and DNA. More ethnographic work along lines initiated by Wright & Decker would be welcomed.

This essay comprises nine sections. Section I kicks off by addressing how burglary is defined in various countries and jurisdictions, in criminal law as well as in victimization survey questions. Section II discusses victims, offenders and the police as sources of information on burglary. In section III, data are presented on the current prevalence of burglary in the USA, England and Wales and various other countries. Long -term burglary trends are addressed, as is the decision of victims whether or not to report a burglary to the police. Section IV discusses burglary 'targets': the areas where offenders commit burglaries, the types of houses they enter, from whom they steal and what they steal. Section V reviews what we know about the people who commit burglaries. Burglars are described in terms of their demographic attributes, motivations for burglary, co-offending patterns, and level of planning involved in the commission of burglary. The burglary daily time cycle and its relation to target choice are

described in section VI. Section VII is dedicated to the issue of repeated burglaries against the same or nearby addresses, a phenomenon that has received considerable attention during the past decades. Section VIII discusses evidence for the effectiveness of situational burglary prevention measures. Section IX concludes this essay by discussing whether and how our understanding of burglary has accumulated since Shover's (1991) essay, and by enumerating some future research priorities.

I. What is burglary?

When someone enters an inhabited dwelling without permission and with the intent to steal, many people would agree that it is a burglary. If a lock is broken to get inside, and if valuable items are taken away, virtually everyone will agree. However, definitions of burglary differ between jurisdictions and over time (Mawby 2001: 4).

In the United States, the Uniform Crime Reporting (UCR) program defines burglary as the unlawful entry of a structure used as a permanent dwelling, to commit a felony or theft. To classify an offense as a burglary, it is not required that force is used to gain entry. The UCR program has three subclassifications for burglary: forcible entry, unlawful entry where no force is used, and attempted forcible entry. In many jurisdictions, including England and Wales, burglary also includes 'distraction burglary', where falsehood, trick or distraction is used on an occupant to gain access to the property in order to steal (Thornton et al. 2003). Various gradations of burglary can be distinguished depending on whether the offender was armed, whether there were co-offenders, whether the burglary took place at nighttime, or whether the property was occupied when entered. In Australia, legislation introduced in 1999 replaced break-and-enter offences with a range of so-called criminal trespass offences making it possible to distinguish larceny and criminal damage from illegal entry in various gradations of seriousness (South Australian Department of Justice 2007).

For counting purposes, an important distinction is whether failed burglary attempts are included in the definition, as it has been suggested that there are nearly as many attempted burglaries as completed burglaries (Budd 1999). For example, when an offender is disturbed upon entering by an alarm system, or by the occupants, and flees, this is viewed as a burglary attempt (i.e., 'attempted forcible entry' in the UCR classification).

Definitions of burglary differ with respect to the nature of the object entered, some countries excluding theft from a secondary residence, or from an attic or basement in multi-dwelling buildings, and some countries including theft from a car (Aebi et al. 2006). A particularly important distinction is whether or not to include illegal entry and theft from structures not used as a dwelling, such as schools, offices, and shops. These are sometimes called commercial or non-residential burglaries, as opposed to domestic or residential burglaries. The present article deals with residential or domestic burglary only.

Because for understanding the nature and extent of burglary we increasingly rely on accounts of victims rather than on police records, the legal definition of burglary may be less important than how burglary is defined in survey questionnaires and interviews. In the International Crime Victimization Survey (ICVS) the definitions of burglary and attempted burglary are reflected in what questions respondents are asked (van Dijk, van Kesteren, and Smit 2008: appendix 8, Q60 and Q65):

"Over the past five years, did anyone actually get into your home/residence without permission, and steal or try to steal something? I am not including here thefts from garages, sheds or lock-ups."

"Apart from this, over the past five years, do you have any evidence that someone tried to get into your home/residence unsuccessfully? For example, damage to locks, doors or windows or scratches around the lock?"

In de British Crime Survey, burglaries include all break-ins and attempts, regardless of intent, to all inhabited dwellings (any house or flat or any outhouse or garage linked to the dwelling via a connecting door) (Nicholas, Kershaw, and Walker 2007: 75). The questions refer to a period of 12 months preceding the interview. Affirmative answer to these questions are indicative of burglary or attempted burglary:

"During the last 12 months (...) has anyone GOT INTO this house/flat without permission and STOLEN or TRIED TO STEAL anything?"

[Apart from anything you have already mentioned) in that time did anyone GET INTO your house/flat without permission and CAUSE DAMAGE?

[Apart from anything you have already mentioned], in that time have you had any evidence that someone has TRIED to get in without permission to STEAL or to CAUSE DAMAGE?

Questions in the US National Crime Victims Survey (NCVS), a rotating panel survey, refer to the 6 months that precede the interview. (Bureau of Justice Statistics 2007)

"In the last 6 months, has anyone broken in or ATTEMPTED to break into your home by forcing a door or window, pushing past someone, jimmying a lock, cutting a screen, or entering through an open door or window?"

While the question refers to methods of physically entering the property, this involve as much as "entering through an open door". Based on the answers to subsequent follow-up questions, and in line with the UCR classification, the NCVS distinguishes between completed burglaries (either 'forcible entry' or 'unlawful entry without force') or 'attempted forcible entries'.

II. Sources of knowledge on burglary

What we know about residential burglary comes either from the police and other agencies in the criminal justice system, from victim accounts, or from offender accounts.

In the United States, the Uniform Crime Reports (UCR) is the major source of information at the federal level collected by law enforcement agencies. It is compiled from reports transmitted to the Federal Bureau of Investigations (FBI). In the United Kingdom, the Recorded Crime Statistics are based on crimes notified to the Home Office by police forces. Other countries collect and publish similar statistics on crime recorded to the police and other law enforcement agencies. The European Sourcebook of Crime and Criminal Justice is a project that compiles and harmonizes crime and justice data, including burglary statistics, from about 40 European countries (Aebi et al. 2006).

Before the advent of population surveys to measure criminal victimization, burglary data recorded by the police and other criminal justice agencies were the only data available to measure the size of the burglary problem. In the 1970's, the criminal victimization survey was discovered as a way to measure the 'dark figure' of crime not reported to or not recorded by

the police and other law enforcement agencies. In the United States, the National Crime Victimization Survey (NCVS) started in 1972, and was designed to serve as a benchmark for UCR statistics (Rand and Rennison 2002, p. 48). The NCVS is an ongoing sample survey designed to be nationally representative of households and persons aged 12 and over in the United States, collected by the Census Bureau under the direction of the Bureau of Justice Statistics (Lauritsen 2005). Each year about 134,000 persons in 77,200 households are interviewed. A special methodological feature of the NCVS is that it employs a rotating panel design: households remain in the sample for at most seven interviews, a feature that affords longitudinal data albeit over a relatively short period. Another one is the use of the first interview as a 'bounding interview' to minimize the telescoping effect, i.e. the tendency of respondents to report incidents are more recent than they actually are.

The British Crime Survey (BJS) started in 1982 and subsequent sweeps were in 1984, 1988, 1992, 1994, 1996, 1998, 2000, before it moved to an annual cycle in 2001. The BCS asks adults in private households about their experience of victimization in the previous 12 months.

In terms of geographical coverage, the International Crime Victims Survey (ICVS) is the most comprehensive of the victimization surveys. The ICVS was started in 1987 as an initiative of a group of European criminologists. It was set up to produce estimates of victimization that can be used for international comparison. There been five main sweeps of the ICVS (1989, 1992, 1996, 2000, 2004/2005. The ICVS is the only standardized victimization survey that includes respondents from large numbers of countries. In the last sweep 38 countries were represented, of which 30 were sampled nationwide.

Offender accounts are the last source of information used to gain knowledge on burglary.

Because the detection rate of burglary is universally low, offender accounts are not useful for estimating the size of the burglary problem. Rather, offender accounts help us understand why

offenders burgle and how they do it. Except for youth population surveys, such as the National Youth Survey (Elliott, Huizinga, and Ageton 1985) and the National Longitudinal Study of Adolescent Health in the United States (Harris et al. 2003), most studies have used accounts of detained offenders (Rengert and Wasilchick 2000; Palmer, Holmes, and Hollin 2002; Ashton et al. 1998; Bennett and Wright 1984) and active offenders 'out on the street' (Cromwell, Olson, and Avary 1991; Wright and Decker 1994). Nee (2003) reviews the various ways in which offender accounts have been used for understanding the cognitive and social processes that play a role in the commission of burglaries.

III. Incidence, prevalence, trends and reporting to the police

Because not all burglary victims report to the police, victimization surveys are generally seen as the best available source for estimating the size of the domestic burglary problem in quantitative terms. Three related measures have been used to indicate the amount of burglary victimization quantitatively (Tseloni et al. 2002; Trickett et al. 1992). *Prevalence* is the number of burglary victims as a percentage of the population, *incidence* (or burglary rate) is the number of burglaries per person or household, and *concentration* is the number of burglaries per victim. For example, if 10 households in a population of 100 have been burgled, of which 5 have been burgled twice, the prevalence is 10, the incidence is 15 and the concentration is 1.5. This distinction is potentially important because a substantial number of burglaries have been shown to be repeat burglaries of the same address within a relatively short span of time.

Burglary is a prevalent crime worldwide. For the industrialized countries that took part in the 2004/2005 ICVS, annually there were on overage 4.4 completed or attempted burglaries per 100 households (see Figure 1). With the exception of Mexico (8.8 burglaries per 100 households), the burglary rate tends to be highest in Anglo-Saxon countries, in particular

England & Wales (7.9 percent). New Zealand (7.8), the United States (7.5) and Australia (6.1). Countries with a low burglary rates are Japan, Spain and the North-European countries Sweden, Finland, Norway and Germany.

□4.4 Average Sweden □ 0.9 Spain □ 1.6 Finland □ 1.7 Germany □ 2.4 Japan $\square 2.5$ Norway Portugal $\square 2.7$ Austria □ 2.8 Netherlands □ 2.9 France Poland Hungary □ 3.5 Switzerland Greece □ 3.8 Northern Ireland Iceland Canada Scotland Luxembourg Belgium Denmark Estonia Ireland □ 5.5 Bulgaria Italy □ 6.1 Australia □ 6.1 USA □ 7.5 New Zealand □ 7.8 England & Wales Mexico 3.8 □ 2 3 5 6 7 8 9 10

Figure 1: Burglary incidence rates (attempted and/or completed), ICVS 2004/2005

Source: Van Dijk, Van Kesteren, and Smit (2008)

A. The burglary drop around the world

In most countries for which data are available, the ICVS shows that the incidence and prevalence of burglary have been decreasing since the early 1990's (Van Dijk, Van Kesteren, and Smit 2008: 66-68).

The ICVS findings on the long-term trend in burglary rates are supported by data from individual countries, such as the NCVS in the United States and the BCS in England and Wales, which may be more reliable because of the annual update frequency and the larger within-country sample size.

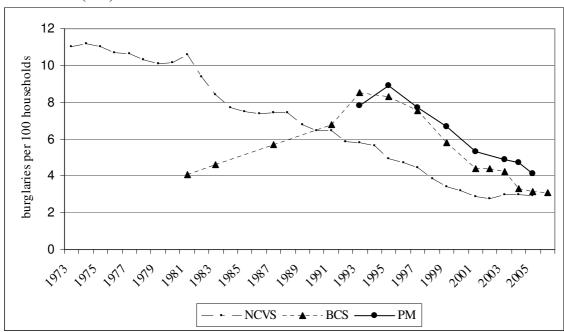


Figure 2: Burglary rate trends in the USA (NCVS), England and Wales (BCS) and The Netherlands (PM)

Sources: Sources: US National Crime Victimization Survey, British Crime Survey, Netherlands Police Monitor

As shown in Figure 2, according to NCVS based estimates, the burglary rate (incidence) has been decreasing continuously from 11 burglaries per 100 households in 1973 to less than 3 in 2005 in the United States. In England and Wales, the long-term trend since 1981 is not linear. From 1982 onwards the burglary rate steadily increased until it reached a peak in the early

1990's. Thereafter, however, from 1995 to 2005, the number of burglaries dropped by 59 percent (Nicholas, Kershaw, and Walker 2007: 74). In The Netherlands, the rate has been decreasing since 1993. In sum, there is substantial evidence for a general decline in the burglary rate in the industrialized world. It has been suggested that the continuing decrease in burglary rates in industrialized countries is the consequence of the increased use of antiburglary devices and measures, i.e., alarm systems, locks and bolts, lighting (Van Dijk, Van Van Kesteren and Smit, 2008). The evidence for this claim will be reviewed in the section on prevention below.

B. Reporting to the police

Not all crime victims report to the police. The seriousness of an offence, in terms of durable physical injury or monetary loss, harm is the best predictor of whether a victim is to report to the police or not (Goudriaan 2006). In the case of burglary, as is shown in Table 1, victims of attempts are less likely to report to the police than victims of completed burglaries, victims of completed burglaries are more likely to report if force was used to gain entry, and victims with (larger) monetary losses are more likely to report than those who lost nothing or little. Further, female headed households report slightly more often than male headed households, home owners report slightly more than renters, but higher income groups not systematically report more or less often than lower income households. These relations also hold within the subcategories forcible entry, illegal entry without force, and attempted forcible entry.

When asked in retrospect about their motivations to report or not report crimes to the police, the reasons given vary from perceived moral obligations ('crimes should be reported') to costbenefit considerations ('to recover property', 'to collect insurance'), but the answers are likely to contains justifications after the fact (Goudriaan 2006, p. 11-12).

Burglary reporting rates vary across countries. As Figure 3 shows, no less than 90 percent of completed burglaries are reported in European countries like Netherlands, Belgium and

Scotland. The difference between the reporting rates of completed and attempted burglaries remarkably constant: is most countries covered, completed burglaries are reported about twice as often as attempted burglaries. The reporting rate in Mexico is much lower than elsewhere, a phenomenon that had been observed for many participating developing countries in prior ICVS sweeps (Van Dijk, Van Kesteren & Smit, 2008: 114)

Table 1: Percentages of burglaries reported to the police in 2005, by offense and household characteristics

Variable	% reported
Total (average)	56.3
Burglary subcategory	
Forcible entry	74.7
Unlawful entry/without force	46.9
Attempted forcible entry	51.7
Value of loss	
\$10 -\$49	37.7
\$50-\$99	27.4
\$100-\$249	38.7
\$250-\$499	48.1
\$500-\$999	63.1
\$1,000 +	85.9
Gender head of household	
Male	54.9
Female	57.6
Property ownership	
Owned	58.4
Rented	53.2
Household annual income	
Less than \$7,500	54.4
\$7,500-\$14,999	55.9
\$15,000-\$24,999	49.6
\$25,000-\$34,999	55.8
\$35,000-\$49,999	61
\$50,000-\$74,999	65.3
\$75,000 or more	63.9

Source: United States Department Of Justice 2006, tables 93a, 98, 99, 100

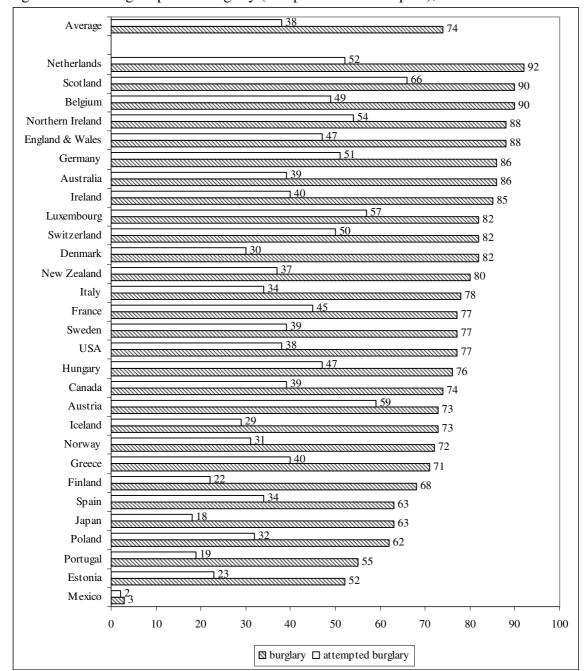


Figure 3: Percentage reported burglary (completed and attempted), ICVS 2004/2005

Source: Van Dijk, Van Kesteren and Smit (2008)

IV. Targets

Burglaries do not take place randomly. There is a pattern in the areas where offenders commit burglaries, which particular houses they target, what they steal and from whom they steal. All

of these (i.e., areas, houses, items and victims) have been referred to as 'burglary targets', but in individual cases it may not always be clear what precisely the target of a burglary is.

The burglary target selection process has been described as a spatially structured hierarchical process (Cornish and Clarke 1986; Brantingham and Brantingham 1978), in which the offender first selects a geographic area that fits his or her purposes, and subsequently targets a specific street segment and a specific property in the chosen area. Once inside the property, the items to be stolen become the actual targets of burglars. Alternatively, in some cases burglary is a relational offense, e.g. when a former husband burgles the home of his ex-wife for retaliation, so that the victims rather than their possessions are the real targets. In any case, it is useful to review which characteristics of areas and which characteristics of individual houses are associated with burglary risk, and what items tend to be stolen.

A. Areas

Leaving aside the global variation in burglary rates (see van Wilsem 2003; Van Dijk, Van Kesteren and Smit, 2008) it has generally been found that urbanized areas have higher burglary rates than rural areas, and that in urbanized areas inner city neighborhoods suffer more from burglary than suburban neighborhoods (Sampson and Groves 1989).

Empirical research further consistently demonstrates that burglary rates (and crime rates generally) are elevated in deprived areas, ethnically mixed areas and areas with high residential turnover, all measured at various levels of geographical aggregation. The relations between burglary risk and deprivation, ethnic heterogeneity and residential turnover have been argued to be indirect for two very different reasons. The first reason is that all three measures are associated with a lack of social control among residents (Bursik and Grasmick 1993; Sampson, Raudenbush, and Earls 1997). When social control (which is also captured in the slightly more complex concepts of 'social organization' and 'social efficacy') is lacking, residents are less likely to take notice of incivilities or offenses taking place in their

environment, and if they do, are less likely to intervene personally or call the police to stop it. Thus, where social control lacks burglars run lower risks of apprehension, and residents run higher risk of victimization. The second reason is that most offenders themselves live in deprived, ethnically mixed and unstable areas, and usually offend within their own awareness spaces (Wiles and Costello 2000; Forrester, Chatterton, and Pease 1988). Thus, these measures are largely synonymous to being nearby and exposed to concentrations of motivated offenders (Bernasco and Luykx 2003). This may explain the paradox that while offenders themselves claim that they select prosperous targets (Wright and Logie 1988), the empirical evidence on actual targets is that burglary is concentrated in deprived areas. Studies of crime surveys have shown that individual and area deprivation-related characteristics interact, such that the more visibly affluent households (e.g., detached and semi-detached properties as opposed to terraced properties and flats) in the most deprived areas have the highest risk of burglary victimization (Trickett, Osborn, and Ellingworth 1995; Bowers, Johnson, and Pease 2005). Apparently, offenders' preference for prosperous targets is a local preference: they prefer the most prosperous targets within the (deprived) area they are familiar with.

B. Premises

Following the work of urban planners (Jacobs 1961; Newman 1973), other studies have focused on the role of the physical design of residential environments and burglary risk.

A number of physical characteristics of residential units have been associated with burglary risk. Some of these apply to the location of the house in the urban landscape or street network, or to the design of its immediate environment. Others apply to the structure of the unit itself. Proximity to major thoroughfares increases the risk and being located in a dead-end street or cul-de-sac decreases it (Hakim, Rengert, and Shachmurove 2001; Budd 1999), possibly because the first are more and the latter are less likely to become part of many offenders' awareness spaces, although the findings are also compatible with a preference on the part of

burglars for houses that allow for multiple exit routes. With respect to the units themselves, it has been shown that properties at the corner of a street block have larger burglary risks than properties in the middle of the block, and that the burglary risk is elevated in detached and semi-detached houses (as compared to terraced properties and flats), especially if they border playgrounds, woods or other non-residential area, or if parts of the house are not visible from the street.

Three general property selection criteria have been identified (Cromwell, Olson, and Avary 1991): Surveillability, occupancy and accessibility. Surveillability indicates whether properties can be overseen by other people. Surveillability obviously is a risk factor for the offender. Surveillability is indicated by distance from the street, the absence of trees or hedges that block sightlines, and the absence of lighting. Occupancy is whether there are people at home. This is also a risk factor. Occupancy is indicated by the presence of noise or light in the house, a car on the driveway, toys in the garden, or the absence of unopened mail.

Accessibility indicates how easy it is to break into the property. Open doors and windows are a case in point, although they might also signal occupancy. The presence of a dog, and target hardening devices as windows locks and alarm system restrict accessibility. The evidence for their effectiveness is mixed, however, as will be discussed below

C. Victims

The lifestyles of potential victims plays a major role in their victimization risk. Because to commit their offence burglars mostly depend on the times that residents are away from home, a major predictor of burglary victimization is the proportion of time a property is unoccupied, a variable that is directly related to the frequency with which residents go evenings out and go shopping, and indirectly to the composition of the households (single-person households and single-parent families have higher risks), and age (younger households have higher risks) (Tseloni et al. 2004). Renters (as opposed to homeowners) and unemployed residents also

have elevated burglary risks, but the reason is unlikely to be related directly to the proportion of time their houses are unoccupied.

Although the issue is not reported extensively in the literature, some results suggest that burglary is not always a crime directed against anonymous victims. In the 1998 British Crime Survey, it was found that in 41 percent of the burglaries victims were able to say something about the offenders. The offender was a complete stranger to the victims in only 49 percent of these cases (Budd 1999). In others the offender was casually known (17 percent) or even well known (34 percent). While Budd justly remarks that the 41 percent of cases in which the victim was able to say something on the offender, is probably not representative for all burglaries, it emphasizes that burglary offenders and victims quite often know each other. In some cases, for example those in which a former spouse burgles his or her partner's home, it may essentially be the victim who is the burglary target.

D. Items

If the victim is not the target of a burglary, it is the item to be stolen that is ultimate focus of acquisitive crime (Wellsmith and Burrell 2005; Hearnden and Magill 2004). What do burglars steal? Police records and victims surveys show that the most frequently stolen items are cash, jewelry and portable electronic gear such as cell phones, camera's, audio and video equipment, computers, game consoles and TV's. Most of these items would fit the CRAVED model (Clarke 1999) of 'hot products', i.e. products that have attractive features for thieves in general, and burglars in particular. CRAVED is an acronym that indicates that attractive theft targets are Concealable, Removable, Available, Valuable, Enjoyable and Disposable. Cash money is the ultimate CRAVED item.

V. Offenders

This section reviews what we know about the people who commit burglaries. Burglary is a covert crime, victims are seldom confronted with the offenders, and may not know who the offenders are. Our knowledge is further hampered by the fact that the detection (clearance) rates of burglary tends to be low: 12.6 in the United States in 2006, generally below 10 percent in cities with population above 500,000, much like those of other covert crimes (FBI 2007, table 45). As a consequence, our knowledge of offenders is based on interviews with those who have been arrested (Taylor and Nee 1988; Rengert and Wasilchick 2000; Palmer, Holmes, and Hollin 2002; Hearnden and Magill 2004), or sometimes on observations of, and interviews with, active burglars in their natural settings (Wright and Decker 1994; Cromwell, Olson, and Avary 1991).

When asked about motives or precipitating factors in the decision to commit a burglary, most offenders mention financial needs (Wright and Decker 1994). Often, offenders are driven by the wish to continue a life-style they cannot afford without offending. In particular, the continued use of expensive drugs and appears to motivate burglars (Mawby 2001: 66-67). The influence of others further seems to trigger the involvement in burglaries (Bennett & Wright, 1984, p. 33), and some mention boredom and the need thrills. Burglaries tend to be committed by young males. Of the burglars arrested in the United States, 86 percent are male and half of them are below 22 years (FBI 2007, tables 39 and 40).

Among juvenile offenders, burglary tends to be a joint activity. The major reason for this appears to be social rather than practical, as the group setting induces potential offenders for various reasons to join a risky endeavor they would not get involved in on their own (Shover and Honaker 1992; Hochstetler 2001). For practical reasons, such as the possibility of carrying stolen items and the usefulness of having one offender act as a lookout, one would expect co-offending to be common in burglary. Offender accounts, however, suggests that

adult offenders are solitary burglars most of the time (Mawby 2001: 69-71), although one might question whether these accounts are always valid, as interviewed burglars tend to be very reluctant to talk about their (non-arrested) accomplices.

Unlike popular images of the persistent burglar, burglary specialization is uncommon. Most offenders are highly versatile, and this appears to be true for burglars as well. There is no evidence that burglars will only use violence when they are unexpectedly confronted with victims or bystanders. Many offenders who commit burglaries also commit violent offenses. Some authors have proposed a typology of burglars. Maguire & Bennett (1982) distinguish 'high-level burglars', 'middle-level burglars' and 'low-level burglars', a typology that is confirmed by the offence styles of Bennett & Wright (1984: 43-49), who distinguish between 'planners', 'searchers' and 'opportunists' respectively. While their typology is basically a typology of offences rather than offenders, they find that most offenders can be characterized by a single offence style. Opportunistic are offences where a burglary opportunity presents itself and is immediately, without further planning, committed. The decision to burgle, the selection of the target and the burglary itself take place with little or no time gaps in between. In the searching offence, there is time gap between the decision to commit a burglary and the selection of a target, but not between the target selection and the act of burglary. In other words, the searcher explicitly searches for a target, and attacks when it is found. A planned burglary is a burglary where there are time gaps both between the decision to burgle and the target selection, and between the target selection and the actual burglary. Thus, there is forethought and preparation before each phase. As these findings are based on accounts of the arrested offenders, and because it is possible that offence styles are related to the likelihood of apprehension, it is virtually impossible to estimate how these styles are distributed in the population.

VI. Temporal distribution

Like all human behavior, the commission of burglary is subject to temporal cycles, and its frequency may depend to some extent upon the time of the day, the day of the week and the season of the year.

Because burglars tend to avoid confrontations with residents and prefer unoccupied targets, the exact timing of a burglary is often unknown: it is typically discovered when the residents find their place burgled on returning home. The timing of burglaries is specified in police records using a time window that reflects when residents left their homes and when they returned (Ratcliffe 2002). According to the NCVS (Bureau of Justice Statistics 2006, table 59), in 2005, in 28 percent of the burglaries the victims or the police have no idea about the time of day the burglary was committed, while among the other incidents daytime burglaries (between 6 am and 6 pm) are slightly more common (53 percent) than nighttime burglaries (47 percent). In England & Wales 61 percent of the burglaries occur between 6 am and 6 pm (Budd 1999, p. 19). Zooming in, the patterns display much larger variations (e.g., Andresen and Jenion 2004), with the least likely burglary hours being the hours that most residents spend at home.

As about 30 percent of the burglaries occur during the weekend, from 6 p.m. on Friday evening to 6 a.m. on Monday morning (Budd 1999, p. 19), there is little evidence for a weekly time cycle in burglaries.

Like most types of crime, burglary appears to fluctuate systematically over the seasons of the year. In the United States, burglary rates peak during the summer months and are below average in winter. This is shown in the plot of the months in which completed and attempted burglary incidents took place, in Figure 4, which was prepared for this essay using the NCVS concatenated incident files 1992-2005 (U.S. Dept. of Justice 2005). Interestingly, the pattern is reversed in England and Wales, which are also in the northern hemisphere but where

burglaries peak in the winter, especially December and January (Farrell and Pease 1994; Hird and Ruparel 2007).

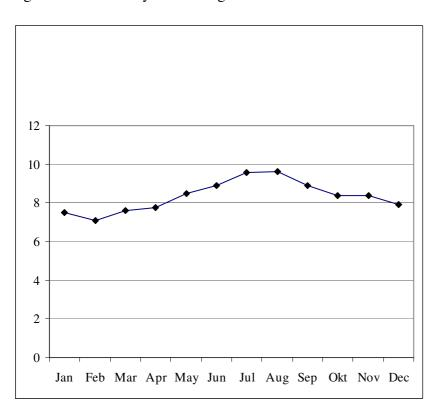


Figure 4: Seasonality of US burglaries 1992-2005

Source: U.S. Department of Justice, 2005: NCVS 1992-2005 Concatenated Incident Files

As to the explanation of temporal cycles, in the classic study that launched routine activity theory (Cohen and Felson 1979), the authors linked crime rate trends to changing social patterns, in particular a dispersion of activities away from homes. Clearly, some if not all of the temporal variation in the timing of burglaries is induced by the time use of potential victims or guardians: burglaries usually take place when residents or housekeepers are away from home, and sometimes when they are asleep. In addition, offenders themselves have routine activities, like school or work, that may give rise to burglary opportunities during certain times of the day.

Another part of the (daily and seasonal) temporal variation is induced by burglars' preference to offend under the cover of darkness, in order to minimize their risk of being seen and recognized or arrested. As a preference for darkness is not always compatible with a preference for unoccupied homes, burglars' preference for darkness may depend on attributes of the potential targets. For example, it was found that in daylight burglars select targets in up-market low density residential areas where residents are employed, while in darkness they preferred to target dwellings in deprived high-density areas (Coupe and Blake 2006).

VII. Repeat victimization and risk communication

It has become widely recognized that crime is concentrated among relatively few victims, because they are victimized repeatedly (Hindelang, Gottfredson, and Garafalo 1978). Repeat burglary victimization occurs when a property is burgled more than once within a specified time frame (e.g., a year). Many studies have demonstrated that previous burglary victimization is associated with an elevated risk of future burglary victimization (e.g., Budd 1999; Johnson et al. 1997). Repeat burglaries tend to occur swiftly (Polvi et al. 1990, 1991). Thus, the risk of re-victimization is greatest immediately after the event. After a short period, it declines rapidly until the it reaches its original level. Often, re-victimization takes place within days or weeks. For example, in Tallahassee, Florida, it was found that 25 percent of the repeats took place within a week, and 51 percent either one month (Robinson 1998). While the data, methodologies and outcomes differ somewhat across studies, a characteristic exponential decay in the time course of repeat burglary victimization has been confirmed in many studies (Johnson, Bowers, and Hirschfield 1997; Ratcliffe and McCullagh 1998; Spelman 1995; Townsley, Homel, and Chaseling 2000).

There are two explanations for these findings (Tseloni and Pease 2003)(Tseloni and Pease 2003). The first is that burglary victimization simply *flags* properties with lasting attributes

that attract offenders. According to this explanation, both the initial burglary and the repeated burglary reflect the elevated risk associated with stable attributes of the target. The second mechanism is that the initial victimization *boosts* the likelihood of a repeat. Under this mechanism, the initial burglary alters something about the property or the victim that increases the risk of re-victimization.

It has been argued that the temporal pattern of repeat burglaries in particular suggests the involvement of the same offender or offender group in both offences (Polvi et al. 1991). Indeed, the boost explanation is compatible with the possibility that a repeat offence against the same premise involves the same offender who committed the initial offence, and who returns to collect items not stolen during the initial burglary, or that have been replaced since then. On the other hand, in the wake of a burglary one should expect victims to be extremely vigilant and maybe install burglary prevention devices, which should logically decrease the risk of repeat victimization. The typical time course of repeat burglary has been viewed as supporting the boost explanation of repeat victimization. In particular, it has been viewed as tentative evidence that in a typical repeat burglary, the perpetrators are the some people were involved in the initial event. While the exponential decay in the time course itself is not sufficient evidence for this claim —as it may also indicate unobserved risk heterogeneity (Morgan 2001; Townsley, Homel, and Chaseling 2000; Sagovsky and Johnson 2007)—there is also evidence from interviews and offender accounts that returning to a previously targeted property is a common burglar strategy, especially among prolific offenders (Ashton et al. 1998; Ericsson 1995; Palmer, Holmes, and Hollin 2002).

It has recently been shown that the elevated victimization risk after burglary not only applies to the victimized property, but that it generalizes to the immediate environment of that property. In other words, burglary victimization appears to be contagious. In the wake of a burglary, properties near the victim's property run heightened burglary risks as well. The

phenomenon was first established in Beenleigh, a police division near Brisbane in south east Queensland, Australia (Townsley, Homel, and Chaseling 2003), and Liverpool, UK (Johnson and Bowers 2004; Bowers and Johnson 2005), and its ubiquity has recently been demonstrated in no less than ten regions around the world (Johnson et al. 2007). Because of modus operandi similarity in near repeats, it has been argued that involvement of the same offenders is also likely in the case of near repeats (Bowers and Johnson 2004; Bernasco 2008, forthcoming). As a matter of fact, near repeats could be displaced repeats, for example if an offender returns to a previously burgled property but finds well secured, and subsequently targets an alternative nearby property.

VIII.Prevention

What preventive measures have been taken to reduce burglary, and what do we know about their effectiveness? Burglary prevention is not typically concerned with changing the attitudes of offenders, partly because changing the delinquent attitudes and behavior of burglars cannot be very specific, as offenders are quite versatile. Another reason is that the burglary detection rate is so low that only a small minority is ever arrested, and eligible for rehabilitation (Coupe and Griffiths 1996). In fact, increases in the burglary detection rate may decrease the burglary rate, as it will translate into burglary being perceived as a much more risky crime for offenders than before. Thus, while improving burglary detections cannot prevent the burglary that has been detected, it may deter the same and other offenders from committing future burglaries. In this respect, new development in DNA profiling are promising, as DNA is most helpful in crimes that are the most difficult to detect. Although DNA samples currently makes a relatively small contribution to all detections, they make a powerful contribution to those cases in which they are available (Home Office 2005).

Most conventional preventive measures against burglary can be categorized as situational crime prevention, i.e. measures directed to change the immediate situation in which a burglary could potentially occur. Situational measures against burglary can be taken at various levels. First, target hardening measures can be taken at the level of the individual property. Data on target hardening measures of individual properties in the ICVS, demonstrate that the penetration of burglar alarms and special door locks is higher in Anglo-American countries (England and Wales, Australia, United States, Canada, Scotland, Northern Ireland) than in Europe and Japan, and that it is higher in England and Wales than anywhere else (Van Dijk, Van Kesteren and Smit 2008: 135-139). Typically, at country level the dissemination of target hardening devices is more or less proportional to the burglary rate. For example, England and Wales and Australia have the highest burglary rates and the highest levels of installed target hardening devices. The most likely explanation of this finding is that citizens respond to high burglary rates by trying to defend themselves against burglaries.

According to findings from the British Crime Survey, considerable percentages of British households have installed devices that strengthen the physical barriers against unlawful entry to the property, such as double locks or deadlocks (76 percent), window locks (80 percent) and security chains on doors (32 percent). Further, many have taken measures that draw attention to illegal entries, such as outdoor (40 percent) or indoor (24 percent) sensor or timer light, and burglar alarm systems (29 percent). These home security measures might appear to be a key defense against burglary victimization. Households with no home security measures were almost ten times more likely to have been victims of burglary than households where there were simple security measures such as deadlocks on doors and window locks. Alarms systems only weakly differentiate between victimized and non-victimized households. That simple security measures like locks help to keep burglars out is also suggested by the fact that victimized households that experienced an attempted burglary were more likely to have

double/deadlocks than those where entry was gained (Nicholas, Kershaw, and Walker 2007: 76). This is not the case with respect to alarm systems: an equal percentage of victims of completed burglaries and victims of attempted burglaries has an alarm system. If alarms are not effective this might me due to the frequency of false alarm activations. LeBeau and Vincent (1997) found that 98 percent of alarm activations in Charlotte, NC, were false alarms.

Note that simple negative correlations between target hardening measures and burglary risk may be spurious, and may indicate that low-risk households (e.g., homeowners, high income groups) invest more in burglary prevention than high-risk households, for reasons not directly related to the actual or perceived burglary risk (for example because the rich can better afford anti-burglary devices, or because homeowners can expect longer-term benefits).

Some target hardening measures apply to larger entities than individual premises. Alleygating, for example, is a measure that prevents unauthorized entry from the rear of properties of a block of houses, and target hardening measure that has been shown to be successful (see for an overview Armitage and Smithson 2007).

There is probably no government in the world that has as much invested in reducing burglary as England and Wales, starting with the Safer Cities project in 1988 and more specifically with the Reducing Burglary Initiative that started in 1999. As most of these initiatives are being constantly evaluated (many of them applying quasi-experimental designs with control groups and pre-intervention and post-intervention measurements), this has also generated a host of information on the effectiveness of various prevention methods.

A comprehensive evaluation of nearly 300 anti-burglary schemes in England and Wales (Ekblom, Law, and Sutton 1996: 41) found that a combination of target hardening and community-oriented action (such as fostering Neighborhood Watch, property marking, raising burglary awareness among residents) worked best, but that target hardening could also work

alone. This is in line with other research on target hardening interventions, which has concluded that whole-area target hardening can reduce local burglary rates in the short term if continuous publicity is being generated that is received by prospective offenders (Tilley and Webb 1994: 26).

Independently of the prevention tactic chosen, publicity appears to increase the effects of prevention schemes (Bowers and Johnson 2003). Apparently, this works because it informs and deters potential offenders from burgling in the area, although publicity may also sensitize potential victims and increase their vigilance. When publicity precedes the implementation, it often reduces burglary in the period before the actual intervention (this may actually undermine the proper evaluation of the effect of the intervention itself, though), it may reduce crime in a larger geographical area than where the intervention is implemented, and it may prolong the benefits of the intervention.

At a very general level, the largest burglary reductions are to be obtained by focusing on the areas or on the victims with the highest burglary risks. This may be the main reason for the success of schemes that have been inspired by the concept of repeat victimization. The prevention of repeat burglary victimization by varying means has received a great deal of success and attention in the England, where the Kirkholt project and the Huddersfield project (Anderson, Chenery, and Pease 1995; Chenery, Holt, and Pease 1997) resulted in substantial burglary reductions through multi-tactic interventions. The success may not have been caused by any specific method of intervention, but by addressing a very high risk population who was recently victimized and thus sensitive to and aware of the emotional and material consequences.

IX. Conclusion

While there has been a lot of continuity in the literature since Shover's (1991) review, some important developments may be highlighted. The first is the worldwide drop in burglary that is not only demonstrated in the United States and in England and Wales, but also in Europe, Australia and elsewhere. While the debate on the causes of the drop is ongoing, the drop itself cannot be mistaken.

The second development concerns the nature and comprehensiveness of information on burglary. While in 1991 the National Crime Victimization Survey (NCVS) had been underway in the United States for nearly 20 years already, the British Crime Survey (BCS) had just started in 1982 and did not yet follow an annual cycle, and the International Crime Victimization Survey (ICVS) has only gained momentum during the nineties. Similar developments can be observed with respect to police reported burglary. While in the USA the Uniform Crime Reports have been reported for decades, many other countries have lagged behind. The European Sourcebook initiative is an example of a new initiative to collect and standardize information from various countries, and to stimulate international comparison. Noteworthy is also that just after Shover's essay, some innovative studies were taken up to study offender accounts of burglary. In addition to the more conventional strategy of interviewing convicted burglars in prison (Rengert and Wasilchick 2000), some studied target selection processes by taking arrested burglars back to places they had burgled and having them reflect on the choices they made (Cromwell, Olson, and Avary 1991), while others went as far as to interview active burglars out on the streets (Wright and Decker 1994). A third development to be highlighted is that since Shover's essay, much more is known about the large percentage of burglaries that are repeat victimizations. The success of the repeat burglary prevention programs in the United Kingdom has shown that repeats can be prevented, and thereby reduce overall burglary rates substantially. An emerging line of

research generalizes repeat victimization, by showing that risk of re-victimization can be communicated to nearby dwellings.

By way of a tentative agenda for research in the next decade, let me suggest a few issues that deserve to be studied in greater detail. A first issue is the offender-victim nexus. While it has been demonstrated repeatedly that offenders are disproportionately likely to be crime victims, (Lauritsen and Laub 2007), another question is whether offenders and victims in the same incident are strangers to each other. Although the issue has not been studied extensively, a finding from the 1998 British Crime Survey (Budd 1999) indicates that quite often victims have an idea of who the offenders are. Ethnographic research shows that indeed offenders quite often know who their victims are, as they tend to select them from a pool of acquaintances (Wright and Decker 1994; Hearnden and Magill 2004).

A second issue is effectiveness of situational crime prevention measures. While it has been argued that surveys demonstrate strong negative correlations between target hardening and burglary risk, and although trend analyses show that increasing levels burglary prevention devices are aligned with decreasing burglary rates, the evidence has not always been compelling, and the findings stand in strong contrast to the accounts of offenders, who generally emphasize that target hardening measures play a minor role in the selection of dwellings.

The detection of burglary could be a third research priority. Worldwide, the detection rate of burglary is low and a concerns to the police. Possibilities for burglary detection offered by contemporary detection methods and tools (such as DNA matching, CCTV surveillance) have not yet been systematically investigated. The low burglary detection rate should also concern investigators who base their findings on police data or on accounts of arrested burglars. If less than ten percent of the burglaries are detected, is there any guarantee that those arrested are representative of the total burglar population? DNA databases may help to solve this

puzzle, not by increasing the detection rate but by providing evidence of the behavioral patterns (geographic, temporal, modus operandi) of those offenders who have never been arrested, but whose DNA stains have been left at multiple burglary scenes. If the behavioral patterns of these burglars resemble those of arrested offenders, it would increase confidence in present findings based on arrested offenders only.

With respect to research methodologies, priority should be given to ethnographic research along lines set out by Richard Wright and his colleagues, with respect to burglary in particular Wright and Decker (1994), who have not only shown that field research amongst offenders 'in the wild' can provide important data and insights, but also that the investments in such research can be translated into academic achievements and recognition.

References

Aebi, Marcelo Fernando, Kauko Aromaa, Bruno Aubusson de Cavarlay, Gordon Barclay,
Beata Gruszczyńska, Hanns Von Hofer, Vasilika Hysi, Jörg-Martin Jehle, Martin
Killias, Paul Smit, and Cynthia Tavares. 2006. European Sourcebook of Crime and
Criminal Justice Statistics — 2006, Third edition, Reeks Onderzoek en beleid, nr. 241.

Den Haag: Boom Juridische uitgevers.

- Anderson, David, Sylvia Chenery, and Ken Pease. 1995. *Biting back: tackling repeat burglary and car crime*. London: Home Office Police Department.
- Andresen, Martin A., and Greg W. Jenion. 2004. The Unspecified Temporal Criminal Event:

 What is Unknown is Known with Aoristic Analysis and Multinomial Logistic

 Regression. Western Criminology Review 5:1-11.
- Armitage, Rachel, and Hannah Smithson. 2007. Alley-gating: A Review of Evidence, Policy and Legislation. *Internet Journal of Criminology*:1-38.

- Ashton, Julie, Imogen Brown, Barbara Senior, and Ken Pease. 1998. Repeat Victimisation:

 Offender Accounts. *International Journal of Risk, Security and Crime Prevention*3:269-279.
- Bennett, Trevor, and Richard Wright. 1984. *Burglars on burglary : prevention and the offender*. Aldershot: Gower.
- Bernasco, Wim. 2008, forthcoming. Them again? Same offender involvement in repeat and near repeat burglaries. *European Journal of Criminology* 5 (4).
- Bernasco, Wim, and Floor Luykx. 2003. Effects of Attractiveness, Opportunity and Accessibility to Burglars on Residential Burglary Rates of Urban Neighborhoods. *Criminology* 41:981-1001.
- Bowers, Kate J., and Shane D. Johnson. 2003. The role of publicity in crime prevention: Findings from the Reducing Burglary Initiative. London: Home Office Research, Development and Statistics Directorate.
- ——. 2004. Who Commits Near Repeats? A Test of the Boost Explanation. *Western Criminology Review* 5 (3):12-24.
- ——. 2005. Domestic Burglary Repeats and Space-Time Clusters: The Dimensions of Risk. *European Journal of Criminology* 2:67-92.
- Bowers, Kate J., Shane D. Johnson, and Ken Pease. 2005. Victimisation and Re-victimisation Risk, Housing Type and Area: A Study of Interactions. *Crime Prevention and Community Safety: an International Journal* 7:7-17.
- Brantingham, Paul J., and Patricia L. Brantingham. 1978. A Theoretical Model of Crime Site Selection. In *Crime, Law and Sanctions. Theoretical Perspectives*, edited by M. D. Krohn and R. L. Akers. Beverly Hills, CA: Sage.
- Budd, Tracey. 1999. Burglary of Domestic Dwellings: Findings from the British Crime Survey. London: Home Office.

- Bureau of Justice Statistics. 2006. *Criminal Victimization in the United States*, 2005.

 Statistical Tables. U.S. Department of Justice, Office of Justice Programs, Bureau of Justice Statistics 2006 [cited 12/12/2007 2006]. Available from http://www.ojp.usdoj.gov/bjs/pubalp2.htm#cvus.
- ———. 2007. *Crime and Victims Statistics*. United States Department of Justice, Bureau of Justice Statistics, August 8, 2007 2007 [cited November 26, 2007 2007]. Available from http://www.ojp.gov/bjs/cvict.htm.
- Bursik, Robert J., Jr., and Harold G. Grasmick. 1993. *Neighborhoods and Crime: The Dimensions of Effective Community Control*. New York: Lexington Books.
- Chenery, Sylvia, John Holt, and Ken Pease. 1997. *Biting back II: Reducing repeat victimisation in Huddersfield*. London: Police Research Group, Home Office.
- Clarke, Ronald V. 1999. Hot Products: understanding, anticipating and reducing demand for stolen goods, Police Research Series, Paper 112. London: Home Office.
- Cohen, Lawrence E., and Marcus Felson. 1979. Social Change and Crime Rate Trends: A Routine Activity Approach. *American Sociological Review* 44:588-608.
- Cornish, Derek B., and Ronald V. Clarke. 1986. Introduction. In *The reasoning criminal:*rational choice perspectives on offending, edited by D. B. Cornish and R. V. Clarke.

 New York: Springer-Verlag.
- Coupe, Timothy, and Laurence Blake. 2006. Daylight and Darkness Targeting Strategies and the Risks of being Seen at Residential Burglaries. *Criminology* 44:431-464.
- Coupe, Timothy, and Max Griffiths. 1996. Solving residential burglary. London: Home Office, Police Research Group.
- Cromwell, Paul F., James N. Olson, and D'Aun Wester Avary. 1991. *Breaking and entering : an ethnographic analysis of burglary*. London: Sage.

- Ekblom, Paul, Ho Law, and Mike Sutton. 1996. Safer cities and domestic burglary. London:

 Research and Statistics Directorate, Home Office.
- Elliott, Delbert S., David Huizinga, and Suzanne S. Ageton. 1985. *Explaining Delinquency and Drug Use*. Beverly Hills, CA: Sage.
- Ericsson, Ulrica. 1995. Straight from the Horse's Mouth. Forensic Update 43:23-25.
- Farrell, Graham, and ken Pease. 1994. Crime Seasonality: Domestic Disputes and Residential Burglary in Merseyside 1988-90. *Brirish Journal of Criminology* 34 (4):487-498.
- FBI. 2007. *Crime in the United States 2006* [internet]. United States Department of Justice, Federal Bureau of Investigations, September 2007 2007 [cited December 12 2007]. Available from http://www.fbi.gov/ucr/cius2006/index.html.
- Forrester, David, Mike Chatterton, and Ken Pease. 1988. *The Kirkholt Burglary Prevention Project, Rochdale*. Vol. 13, *Crime Prevention Unit Paper*. London: Home Office.
- Goudriaan, Heike. 2006. Reporting Crime. Effects of social context on the decision of victims to notify the police. Veenendaal, The Netherlands: Universal Press.
- Hakim, Simon;, George F. Rengert, and Yochanan Shachmurove. 2001. Target search of burglars: A revised economic model. *Papers in Regional Science* 80:121-137.
- Harris, Kathleen Mullan, Francesca Florey, Joyce Tabor, Peter S. Bearman, Jo Jones, and J. Richard Udry. *The National Longitudinal Study of Adolescent Health: Research Design* 2003 [cited January 18, 2008. Available from http://www.cpc.unc.edu/projects/addhealth/design.
- Hearnden, Ian, and Christine Magill. 2004. Decision-making by house burglars: offenders' perspectives. London: Home Office.
- Hindelang, Michael, Michael R. Gottfredson, and James Garafalo. 1978. *Victims of Personal Crime: An Empirical Foundation for a Theory of Personal Victimization*. Cambridge, MA: Ballinger.

- Hird, Celia, and Chandni Ruparel. 2007. Seasonality in recorded crime: preliminary findings.

 London: Home Office.
- Hochstetler, Andy. 2001. Opportunities and decisions: Interactional dynamics in robbery and burglary groups. *Criminology* 39:737-763.
- Home Office. 2005. DNA Expansion Programme 2000-2005: Reporting Achievement.

 London: Home Office, Forensic Science and Pathology Unit.
- Jacobs, Jane. 1961. The Death and Life of Great American Cities. New York: Random House.
- Johnson, Shane D., Wim Bernasco, Kate Bowers, Henk Elffers, Jerry Ratcliffe, George Rengert, and Michael Townsley. 2007. Space-Time Patterns of Risk: A Cross National Assessment of Residential Burglary Victimization. *Journal of Quantitative Criminology* 23:201-219.
- Johnson, Shane D., and Kate J. Bowers. 2004. The Burglary as Clue to the Future: The Beginnings of Prospective Hot-Spotting. *European Journal of Criminology* 1:237-255.
- Johnson, Shane D., Kate J. Bowers, and Alex. Hirschfield. 1997. New Insights Into the Spatial and Temporal Distribution of Repeat Victimization. *British Journal of Criminology* 37:224-241.
- Lauritsen, Janet L. 2005. Social and Scientific Influences on the Measurement of Criminal Victimization. *Journal of Quantitative Criminology* 21 (3):245-266.
- Lauritsen, Janet L., and John H. Laub. 2007. Understanding the Link Between Victimization and Offending: New Reflections on an Old Idea. In *Surveying Crime in the 21st Century. Crime Prevention Studies Volume 22*, edited by M. Hough and M. Maxfield. Monsey, NY, USA / Cullompton, Devon, UK: Criminal Justice Press / Willan Publishing.

- LeBeau, James L., and Karen L. Vincent. 1997. Mapping It Out: Repeat-Address Burglar

 Alarms and Burglaries. In *Crime Mapping and Crime Prevention*, edited by D.

 Weisburd and T. McEwen. Monsey, NY: Criminal Justice Press.
- Maguire, Mike, and Trevor Bennett. 1982. Burglary in a Dwelling. The Offence, the Offender and the Victim. London: Heinemann.
- Mawby, Rob I. 2001. *Burglary*. Edited by H. Croall, *Crime and Society*. Cullompton, Devon, UK: Willan.
- Morgan, Frank. 2001. Repeat Burglary in a Perth Suburb: Indicator of Short-term or Long-term Risk? In *Repeat Victimization*, edited by G. Farrell and K. Pease. Monsey, NY: Criminal Justice Press.
- Nee, Claire. 2003. Burglary Research at the End of the Millenium: An Example of Grounded Theory? *Security Journal* 16:37–44.
- Newman, Oscar. 1973. Defensible Space: Crime Prevention Through Urban Design. New York: MacMillan.
- Nicholas, Sian, Chris Kershaw, and Alison Walker, eds. 2007. *Crime in England and Wales* 2006/07. London: Home Office.
- Palmer, Emma J., Angela Holmes, and Clive R. Hollin. 2002. Investigating burglars' decisions: Factors influencing target choice, method of entry, reasons for offending, repeat victimisation of a property and victim awareness. *Security Journal* 15:7-18.
- Polvi, Natalie, Terah Looman, Charlie Humphries, and Ken Pease. 1990. Repeat Break and Enter Victimisation: Time Course and Crime Prevention Opportunity. *Journal of Police Science and Administration* 17:8-11.
- ——. 1991. The Time-Course of Repeat Burglary Victimisation. *British Journal of Criminology* 31:411-414.

- Rand, Michael R., and Callie Marie Rennison. 2002. True Crime Stories? Accounting for Differences in our National Crime Indicators. *Chance* 15 (1):47-51.
- Ratcliffe, Jerry H. 2002. Aoristic Signatures and the Spatio-Temporal Analysis of High Volume Crime Patterns. *Journal of Quantitative Criminology* 18:23-43.
- Ratcliffe, Jerry H., and Michael J. McCullagh. 1998. Identifying Repeat Victimization with GIS. *British Journal of Criminology* 38:651-662.
- Rengert, George F., and John Wasilchick. 2000. *Suburban Burglary: A Tale of Two Suburbs*. Springfield, IL: Charles C. Thomas.
- Robinson, Matthew B. 1998. Burglary revictimization: The time period of heightened risk.

 *British Journal of Criminology 38:78-87.
- Sagovsky, A., and Shane D. Johnson. 2007. When Does Repeat Victimisation Occur?

 *Australian and New Zealand Journal of Criminology 40:1-26.
- Sampson, Robert J., and Byron W. Groves. 1989. Community Structure and Crime: Testing Social Disorganization Theory. *American Journal of Sociology* 94:773-802.
- Sampson, Robert J., Stephen W. Raudenbush, and Felton Earls. 1997. Neighborhoods and Violent Crime: A Multilevel Study of Collective Efficacy. *Science* 277:918-924.
- Shover, Neal, and David Honaker. 1992. The Socially Bounded Decision Making of Persistent Property Offenders. *The Howard Journal* 31:276-293.
- Shover, Neil. 1991. Burglary. In *Crime and Justice : A Review of Research*, edited by M. Tonry. Chicago: University of Chicago Press.
- South Australian Department of Justice, . 2007. Crime and justice in South Australia, 2006.

 Adelaide: South Australian Department of Justice, Office of Crime Statistics and Research.

- Spelman, William. 1995. Once bitten, then what? Cross-sectional and time course explanations of repeat victimization. *The British journal of criminology, delinquency and deviant social behaviour* 35:366-383.
- Taylor, Max, and Claire Nee. 1988. The Role of Cues in Simulated Residential Burglary a Preliminary Investigation. *British Journal of Criminology* 28:396-401.
- Thornton, Amanda, Chris Hatton, Caroline Malone, Tamsin Fryer, David Walker, Joanne Cunningham, and Nazia Durrani. 2003. Distraction burglary amongst older adults and ethnic minority communities. London: Home Office. Research, Development and Statistics Directorate.
- Tilley, Nick, and Janice Webb. 1994. *Burglary reduction: Findings from Safer Cities Schemes*. London: Home Office.
- Townsley, M., R. Homel, and J. Chaseling. 2000. Repeat burglary victimisation: Spatial and temporal patterns. *Australian and New Zealand Journal of Criminology* 33 (1):37-63.
- Townsley, Michael, Ross Homel, and Janet Chaseling. 2003. Infectious Burglaries: A Test of the Near Repeat Hypothesis. *British Journal of Criminology* 43:615-633.
- Trickett, Alan, Denise R. Osborn, and Dan Ellingworth. 1995. Property Crime Victimisation:

 The Roles of Individual and Area Influence. *International Review of Victimology*3:273-295.
- Trickett, Alan, Denise R. Osborn, Julie Seymour, and Ken Pease. 1992. What is different about High Crime Areas? *British Journal of Criminology* 32:81-89.
- Tseloni, Andromachi, Denise R. Osborn, Alan Trickett, and Ken Pease. 2002. Modelling Property Crime Using the British Crime Survey. What Have We Learnt? *British Journal of Criminology* 42:109-128.
- Tseloni, Andromachi, and Ken Pease. 2003. Repeat Personal Victimization. 'Boosts' or 'Flags'? *British Journal of Criminology* 43:196-212.

- Tseloni, Andromachi, Karin Wittebrood, Graham Farrell, and Ken Pease. 2004. Burglary Victimization in England and Wales, The United States and the Netherlands. *British Journal of Criminology* 44:66-91.
- U.S. Dept. of Justice, Bureau of Justice Statistics. NATIONAL CRIME VICTIMIZATION
 SURVEY, 1992-2005: CONCATENATED INCIDENT-LEVEL FILES [Computer file].
 Conducted by U.S. Dept. of Commerce, Bureau of the Census. ICPSR04699-v1. Ann
 Arbor, MI:Inter-university Consortium for Political and Social Research [producer and distributor], 2007-05-02 2005 [cited.
- Van Dijk, Jan J.M., John N. Van Kesteren, and Paul Smit. 2008. *Criminal Victimisation in International Perspective, Key findings from the 2004-2005 ICVS and EU ICS*. The Hague: Boom Legal Publishers.
- Van Wilsem, Johan. 2003. Crime and Context: The Impact of Individual, Neighborhood, City and Country Characteristics on Victimization. Amsterdam: Thela Thesis.
- Wellsmith, Melanie, and Amy Burrell. 2005. The Influence of Purchase Price and Ownership Levels on Theft Targets: The Example of Domestic Burglary. *British Journal of Criminology* 45:741-764.
- Wiles, Paul, and Andrew Costello. 2000. The 'road to nowhere': the evidence for traveling criminals. London: Home Office, Research, Development and Statistics Directorate.
- Wright, Richard, and Robert H. Logie. 1988. How Young House Burglars Choose Targets. *The Howard Journal* 27:92-104.
- Wright, Richard T., and Scott H. Decker. 1994. *Burglars on the Job: Streetlife and Residential Break-Ins*. Boston: Northeastern University Press.